

# Where Silver goes Platinum.

At Airstream, we love high standards. After all, that's how we became who we are today. If you're anything like we are, then you've wondered just how far you can take the concept of absolute luxury. The answer? The Airstream Classic.

Our longest running model shows that it can defy expectations for decades without ever resting on its laurels.



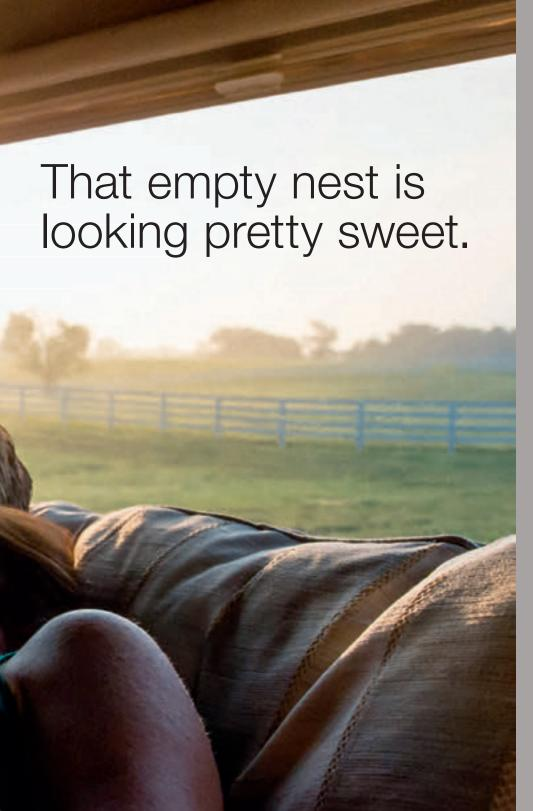














Fresh air – part of a complete breakfast.



"Well appointed" is an understatement.



Built for the long haul or a killer weekend.



Deep and durable stainless sink with a Kohler® faucet for a lifetime of use.







Between the premium hardwood finishes, a Kohler® sink faucet and heated towel bar, you'll forget you're on wheels.



# Home is a state of mind. Or a Classic.

Odds are, if you want it – this trailer has it. Everything you see, touch and operate in the Airstream Classic is the top of the line. We're not talking gadgetry for the sake of flair, either. We're talking durable, road tested, best in the business materials and technology meant to last a lifetime. And beyond.







Redefine what it means to sleep well with a powered, adjustable bed.






Spacious kitchens make for great meals.

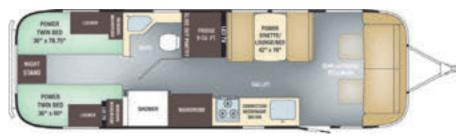




# Classic Floorplans

### Classic 30

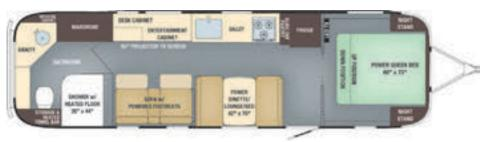


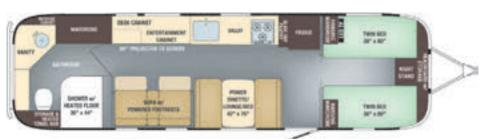


30RB Twin

# Classic 33

30RB





33FB Twin





With ample storage, a Dupont Corian® galley and a 3-burner range with Baraldi vent – your meals on the road will rival nights on the town.



Showers are a breeze with the detachable, aerating shower head.





The wardrobe with long mirror is just another way you'll see your reflection in an Airstream.



Spacious living room with an entertainment center that can compete with any home theater.

# Classic Interiors

# **Mocha Cherry: Macadamia Ultraleather®**



Accent

Flooring



Seating



Cabinetry



Bedspread



Countertops



Awning

# **Mocha Cherry: Chestnut Ultraleather®**





Seating



Cabinetry



Bedspread



Countertops



Accent



Flooring



Awning

# Cognac Maple: Macadamia Ultraleather®



Accent

Flooring

Seating



Cabinetry



Bedspread



Countertops



Awning

# Cognac Maple: Chestnut Ultraleather®





Seating



Cabinetry



Bedspread



Countertops



Flooring



Awning

# Classic Specifications

	30RB	33FB
Exterior Length	31 ft. 3 in.	33 ft.
Exterior Width	8 ft. 5.5 in.	8 ft. 5.5 in.
Interior Width	8 ft. 1 in.	8 ft. 1 in.
Exterior Height with A/C	9 ft. 9.5 in.	9 ft. 9.5 in.
Interior Height with A/C	6 ft. 7.5 in.	6 ft. 7.5 in.
Hitch Weight (with LP & Batteries)	886	1,175
Unit Base Weight (with LP & Batteries)	7,788	8,261
Maximum Trailer Capacity (GVWR) (lbs.)	10,000	10,000
Net Carrying Capacity (lbs.)	2,212	1,739
Fresh Water Tank (gal.)	54	54
Gray Water Tank (gal.)	37	37

	30RB	33FB
Black Water Tank (gal.)	39	39
50 AMP Service Dual A/C with Heat Pump (13,500 & 15,000 BTU)	STD	STD
Hydronic Heating Customized for Airstream	STD	STD
Refrigerator	2-way 9 cu. ft.	2-way 9 cu. ft.
Interior Windows and Skylights	19	17
Oven (LP Gas)	STD	STD
Convection Microwave Oven	STD	STD
Storage Drawers in Lieu of Oven	OPT	OPT
Sleeping Capacity	Up to 5	Up to 5

# **Exterior Features**

Semi-Monocoque Aluminum Superstructure	STD
Fluorocarbon Treated UV Protected Aluminum Exterior	STD
Temperature Reducing One Piece White Aluminum Roof	STD
Thermal Barrier Protection Between Interior and Exterior	STD
Hand Crafted Welded Extruded Aluminum Window Frames	STD
Tempered Tinted Windows with Double Cam Latching System	STD
Powered ZipDee® Patio Awning with Sunbrella® Fabric	STD
ZipDee® Rear & Roadside Window Awning with Sunbrella® Fabric	STD
LED Dimmable Patio Awning Light	STD
Polished Bumper with Storage	STD
LP (2 – 40 lb. Aluminum Tanks) with Auto 2-stage Regulator	STD
Aluminum LP Cover, LP Monitoring System	STD
2 Deep Cycle Group 27 Batteries with Multi-Stage Converter	STD
Exterior LP Quick Connect Service Port	STD
Solar Front Window Protection	STD
Stainless Steel Front Stone Guard Protection	STD

Stainless Steel Exterior Shower with Hot & Cold Water	STD
Stainless Steel Lockable Fresh Water Tank Inlet	STD
City Water Inlet with Water Pressure Regulator	STD
Black Tank Flush System	STD
Hand Painted Chassis	STD
Torsion Axle Suspension	STD
Shock Absorber	STD
Powered Hitch Jack with Light	STD
4 Powered Heavy Duty Stabilizer Jacks with Stainless Steel Lockable Compartment	STD
Michelin® LT225/75R16 Tires, Balanced	STD
Stylized Aluminum Wheels	STD
Nev-R-Lube <sup>®</sup> Bearings	STD
Nev-R-Adjust® Brakes	STD
Spare Tire – Full Size	STD
Solar Pre-wire (Rooftop & Front Access Points)	STD

OPT
STD

### **Interior Features**

Complete Aluminum Interior Walls and Ceiling	STD
Quietstream™ A/C with Heat Pump & Electronic Thermostat	STD
Fantastic® Fan with Thermostat & Automatic Rain Sensor	STD
Probeless Tank Monitoring System	STD
EcoBatt™ Insulation	STD
5/8 in. WBP Tongue-and-Groove Wood Floor	STD
Anti-wicking Outside Edge Floor Sealant	STD
Handcrafted Aluminum Screen Door with Guards	STD
Panoramic Front Windows with Blackout Shades	STD
Handcrafted Interior Cabinetry	STD
Seamless Luxury Woven Vinyl Flooring	STD
LED Interior Lighting with Dimmer	STD
Overhead Roof Lockers with Auto LED Lighting	STD
Electric/LP Water Heater with Extended Hot Water Tank	STD
1000W Pure Sine Inverter	STD
Coat & Key Hooks	STD
Touch Screen, Touch Pad Electronic Controls	STD
Silent, Uniformed Hydronic Heating	STD
Factory Tuned Polk® Audio Surround Sound	STD

# Galley, Dinette and Lounge Features

Stainless Steel 3 Burner Cooktop (LP Gas) with Glass Top	STD
Baraldi Cooking Vent with Light	STD
Dupont Corian® Galley Top	STD
Stainless Steel Kohler® Sink with Dupont Corian® Sink Cover	STD
Dupont Corian® Dinette Top	STD
Ultraleather® Lounge and Dinette Seating	STD
Powered Convertible Dinette for Sleeping Accommodations	STD
Flatware Organizer	STD
Polk® Stereo XM/FM/AM Satellite Radio with Bluetooth® (in/out)	STD
Blu-Ray™ DVD Player	STD
Smart LED HD TV*	STD
65 in. Powered Smart HD Projection TV with Bose Sound Bar**	STD
Omni-Directional Antenna	STD
Oceanair Day/Night Shades (Powered in the 33 ft. model)	STD
Kohler® Faucet	STD

# Bedroom Features

Choice of Either Queen or Twin Powered Beds	STD
Pillow Top Memory Foam Mattress for Powered Bed(s)	STD
Quilted Bedspread with Duvet	STD
Egyptian Sateen Cotton Bed Sheets	STD
Decorative Throw Pillows	STD
Sleeping Pillows	STD
Reading LED Lights	STD
Jnder Bed Storage	STD
Cedar Lined Wardrobe with Hanging Bar	STD
Samsung LED HD TV	STD
Oceanair Day/Night Shades	STD



# Bathroom Features

Removable Hand Held Aerating Shower Head	STD
Porcelain Toilet (Macerator in the 33 ft.)	STD
Lavy Sink	STD
Roof Vent/Fan	STD
Heated Towel Bar	STD
Retractable Clothes Line in Shower	STD
Kohler® Faucet	STD

# Additional Features

Work Station with Ultraleather® Desk Chair**	STD
Safe for Valuables	STD
Soft Closing Hinges	STD
Magic Suede Window Valances	STD
Brushed Aluminum Backsplash	STD
Exterior Stainless Steel Upgrades	STD
Doorbell	STD
Cushion ZipDee® Chairs (Qty.:2)	STD
Bed Sheets	STD
Airstream Logo Entrance Mat	STD

Fire Extinguisher	STD
Emergency Manual Crank for Powered Hitch Jack	STD
LP, Smoke & Carbon Monoxide Detectors	STD
Winterization Bypass Valve	STD
TRA Certified Green: Emerald Status (Highest Rating)	STD
Internally Routed A/C Condensation Drain Line to Wheel Well	STD
2 Year Airstream Limited Warranty (Transferable)	STD
2 Year 24/7 Coach-Net® Roadside Assistance	STD

- \* available on Classic 30
  \*\* available on Classic 33

